

Measuring Contraceptive Security: CS Indicators





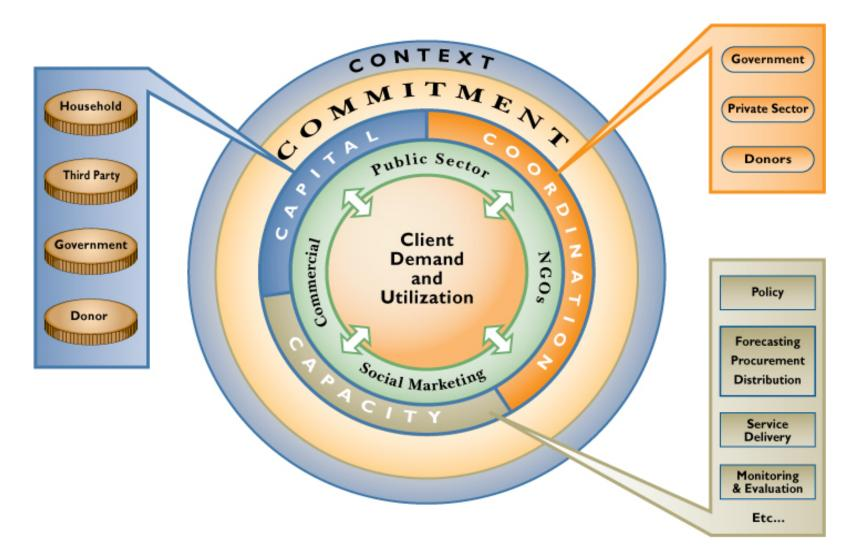
Objectives of this Session

- Introduce a tool that you can adopt/adapt for measuring country contraceptive security (CS)
- Provide highlights of findings
- Introduce CS Indicators Dashboard
- Identify ways the CS Indicators can support our work.



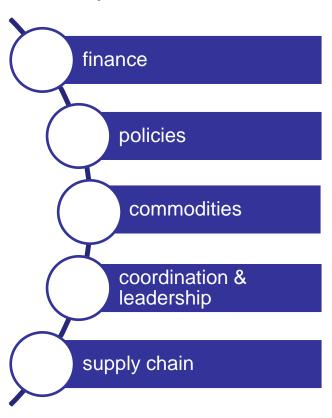


Reproductive Health Commodity Security Framework



What are CS Indicators?

5 key areas



- ✓ Useful for local advocates
- √ Relatively objective
- √ Readily available
- √ Routinely updated
- ✓ Comparable across countries



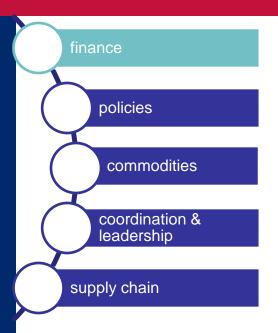
How are CS Indicators used?

- Build local capacity and monitor progress toward CS.
- Help set priorities and highlight focal areas for interventions.
- Compare indicators, countries, and regions.
- Emphasize importance of CS for better FP program outcomes.









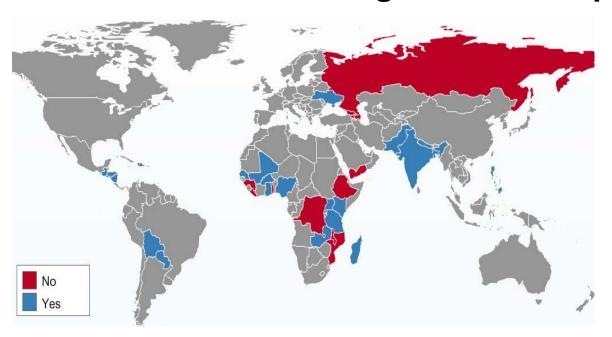
Is there sufficient funding for contraceptives?

- How much is needed?
- How much is being spent?

Is funding sustainable?

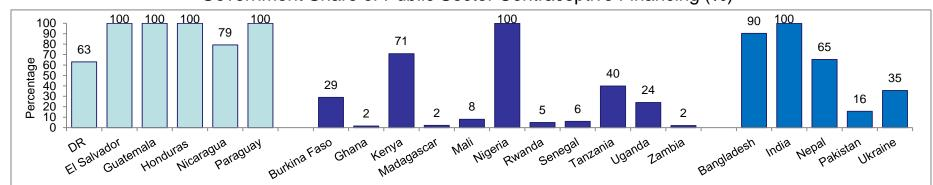
- Is the government funding contraceptive procurement?
- Is there a budget line for contraceptives?
- Is money allocated for contraceptives?

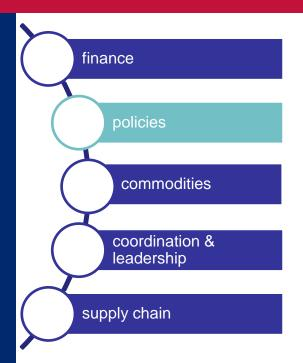
Government Financing for Contraceptive Procurement



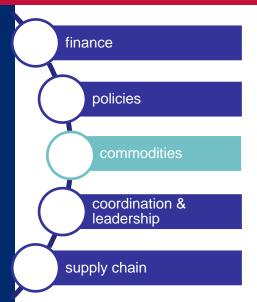
63% of countries spent government funds on contraceptive procurement

Government Share of Public Sector Contraceptive Financing (%)

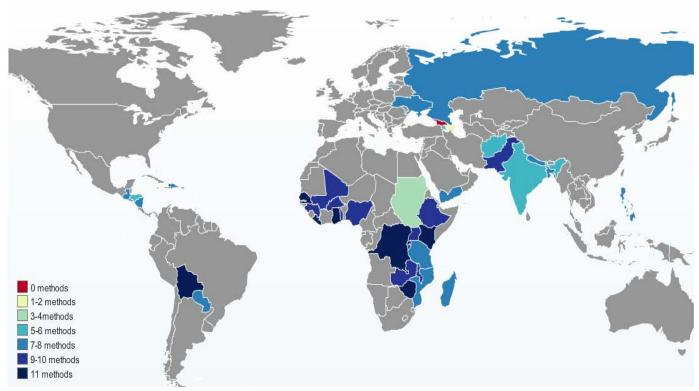




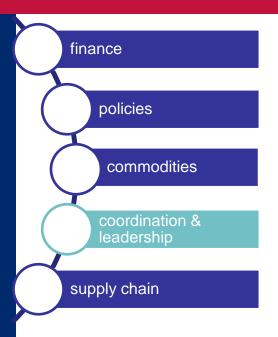
- On average, countries include at least 6 of 9 contraceptive methods on their NEML.
- 80% of countries include CS in a country strategy.
- 24% of countries charge for family planning services or commodities.
 - 78% have exemptions for those who cannot afford to pay.
- 63% have policies that restrict who can dispense contraceptives.

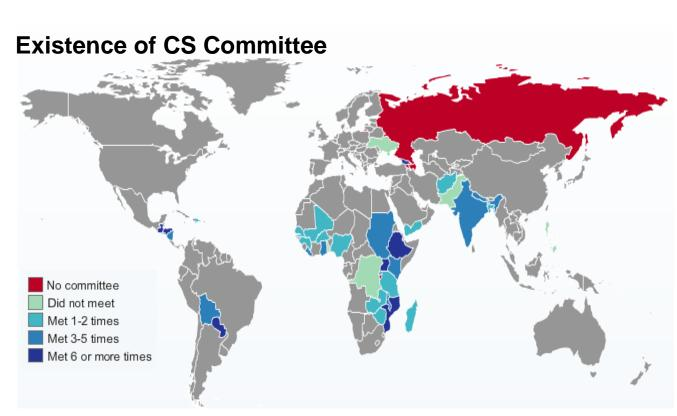


Number of Methods Offered in Public Sector Facilities

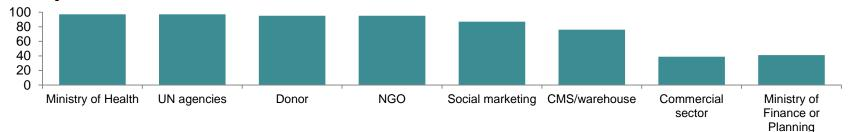


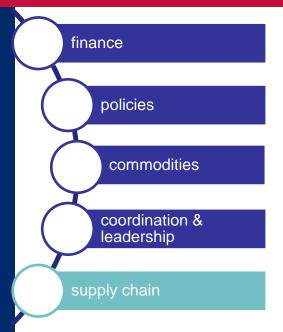
On average, countries offer 8 of 11 contraceptive methods in the public sector, NGOs, & private facilities.



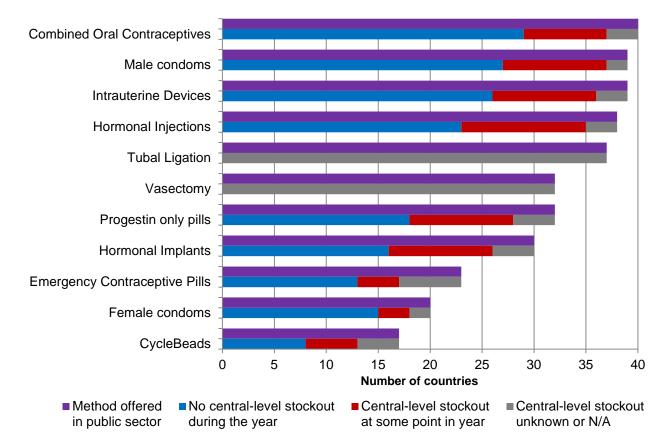


Composition of CS Committee





Product Availability at the Central-Level Warehouse



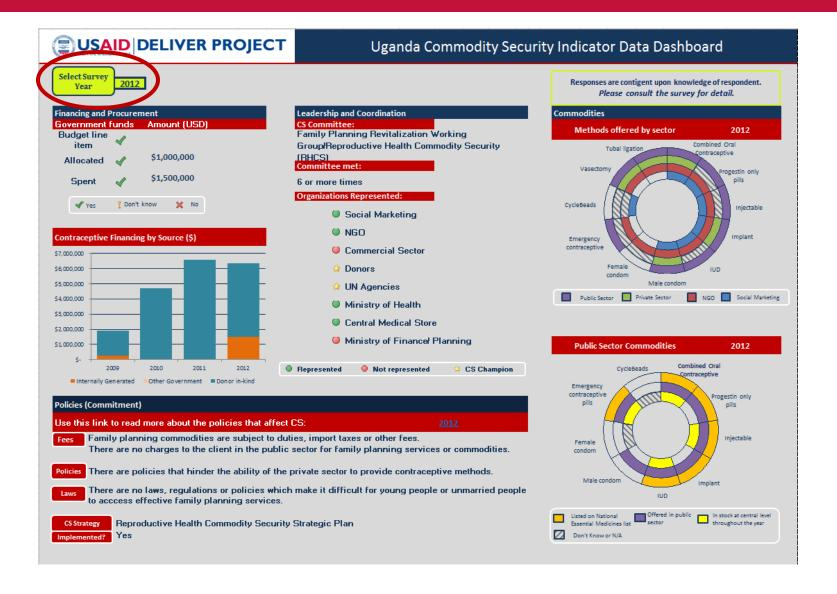
finance

policies

commodities

coordination & leadership

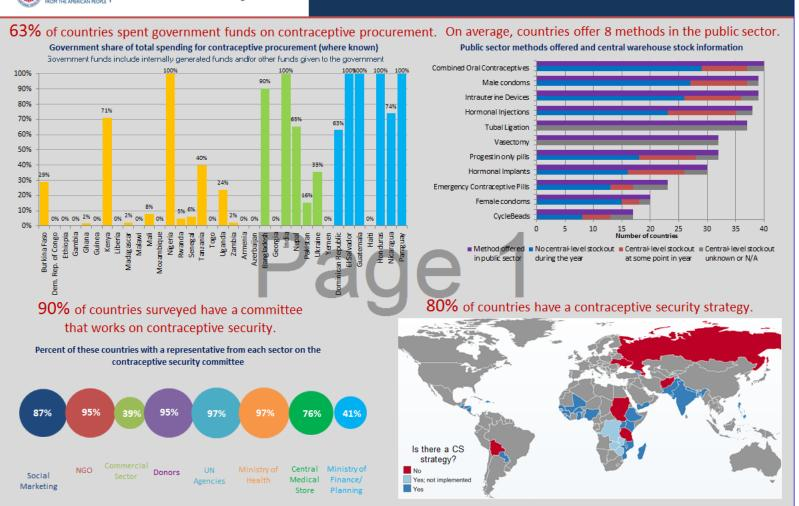
supply chain







Contraceptive Security Indicators 2012 Global Data Dashboard





Related Resources (available at deliver.jsi.com)

- ✓ Contraceptive Security Indicators 2012 data
- ✓ Contraceptive Security Indicators maps
- ✓ Contraceptive Security Indicators brief
- ✓ Contraceptive Security Indicators 2011 paper



